



# PRI 2024 Assessment methodology for investors

January 2024



### **Contents**

2024 Assessment Methodology	4
Indicator types	5
Scoring styles	6
Scoring pathways	8
Multipliers: How the indicator scores are weighted	9
Module level assessment – Scoring	10
What asset owners should report on	11
What investment managers should report on	12
Example: Reporting for Investment Managers	14
Scoring thresholds	15
Resources	16
<u>Appendix</u>	17





# **2024 Assessment Methodology**

Key changes				
Indicator-level assessment	Module-level assessment			
We implemented minimal changes to indicator- level assessment to correct errors and improve clarity, where appropriate.	The methodology for how indicator-level assessment translates to module-level assessment scores remains consistent with the 2023 methodology.  The 2024 scoring thresholds will be published ahead of the 2024 Outputs launch.			

#### **Assessment process**

100 points/	Variable	Percentage*	Module
question	multipliers		level stars
0-100	Low Moderate High	0-100%	1-5 stars

<sup>\*</sup>The percentage is based on the points achieved in all applicable assessed indicators for each module. It is calculated as the total points achieved divided by the total points available (only considering applicable indicators) in the module.



# **Indicator types**

There are two types of indicator in the Reporting Framework



- Assessed
- Mandatory
- Public
- Relatively stable
- Process-focused
- Closed-ended



- Not assessed
- Voluntary
- Public or private (signatories' choice)
- Evolving
- Process and outcomes-focused
- Closed- and open-ended

Only 'core' indicators are assessed but **free-text responses in 'core' indicators are not assessed** as no qualitative data is considered in the scoring



# **Scoring styles**

For each indicator, signatories can score from 0 to 100 points based on three main approaches:



#### **Learning curve**

More advanced practices are worth more points.



#### More is better

The more answer options selected; the more points scored.



#### **Coverage and Frequency**

In some instances, AUM coverage and/or frequency of a practice or conditions will contribute to the points allocation.

See the **Appendix** for some practical scoring styles examples.



### **Scoring styles**

# 'Other' answer options

The 'Other, please specify' options may not receive a score, depending on how well the remaining answer options within the indicator capture the most relevant practices.

# 'N/A' - not applicable

The indicator or module is **not applicable** (not scored) when:

- a signatory has no AUM within the asset class / sub-strategy, or
- the indicator is not applicable in a particular signatory's context.
   Asset owners will receive a not applicable (N/A) score for all their in

Asset owners will receive a not applicable (N/A) score for all their internally managed AUM. See <u>page 11</u> for further details.

# 'N/R' - not reported

If a signatory opts out of voluntarily reporting, the module is considered 'not reported' and therefore not scored.

When ESG is not incorporated into internally and / or externally managed asset classes, signatories will be penalised even when opting out of voluntary reporting. Please refer to pages 11 to 14 for more information.



# **Scoring pathways**

Some indicators will only be applicable for reporting based on the response to previous indicators. In such cases, where the score is also impacted by the responses provided in previous indicators, it means there is a scoring pathway.

Scoring pathways can affect signatories' scores, and indicators and modules may be penalised based on the information disclosed in previous indicators. The full list of scoring pathways can be found in the Logic Guide, available on the <a href="Investor Reporting Framework">Investor Reporting Framework</a> webpage.

#### **Examples**

- Examples of scoring pathways impacting module scores can be found in <u>pages</u>
   11 to 14 of this presentation.
- Scoring pathways are also outlined in the assessment section of each indicator in the Reporting Framework. Example:

Assessment				
		Further details:		
Assessment criteria	100 points for this indicator.  100 points for A.  50 points for 1 selection from B–C.  0 points for D.	Selecting 'D' will result in 0/100 points for this indicator and the following indicator: PGS 31.		



# Multipliers: How the indicator scores are weighted

How the indicators scores are weighted.

Multipliers reflect the indicator's relative importance with respect to responsible investment practices and/or the PRI's overall mission. Every assessed indicator has a multiplier that could be low, medium, or high.

To view them in advance, you can download individual modules via the <u>Investor Reporting Framework</u> page.

# Multipliers available:

Low

Moderate

High

#### **Assessment process**

100 points/	Variable	Percentage*	Module
question	multipliers		level stars
0-100	Low Moderate High	0-100%	1-5 stars

- A multiplier is applied to every indicator's score (100 points available).
- The points resulting from the indicator scores and multipliers are then used to calculate the module score.

The numerical multipliers will be visible to signatories in the Reporting Tool and in their Assessment Reports.



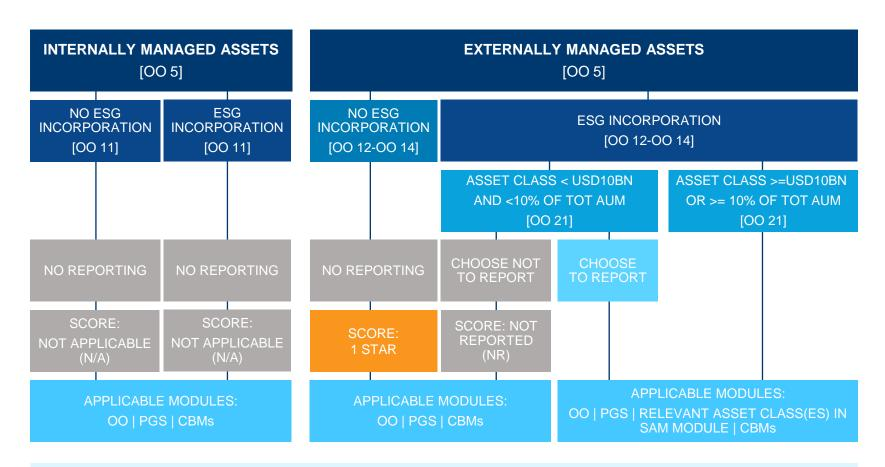
# Module-level assessment – Scoring

Module scores are based on the total number of indicator points after multipliers have been applied.

Not scored	Senior Leadership Statement (SLS)			
	Organisational Overview (OO)			
	Sustainability Outcomes (SO)			
Module score	Policy, Governance and Strategy (PGS)			
	Confidence-Building Measures (CBM)			
	Private Equity (PE) Infrastructure (INF) Real Estate (RE)			
Asset class/sub- strategy score	Manager Selection, Appointment & Monitoring (SAM)			
Strategy Score	Fixed Income (FI)	Listed Equity (LE)	Hedge Funds (HF)	

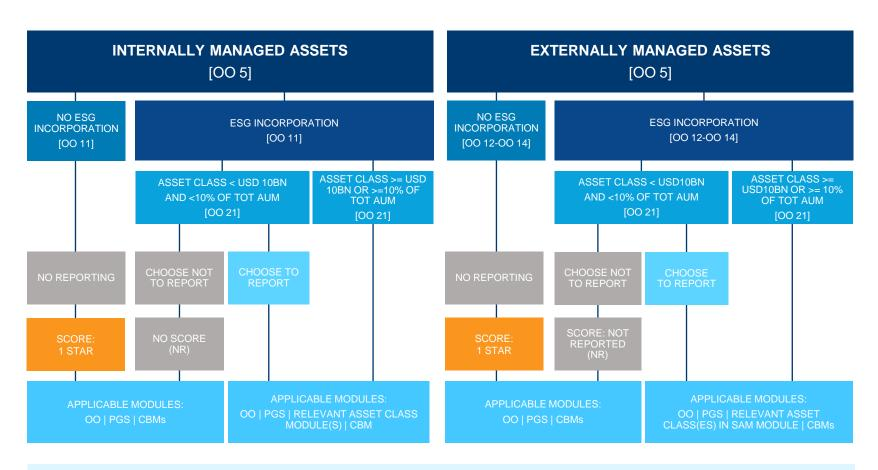


### What asset owners should report on



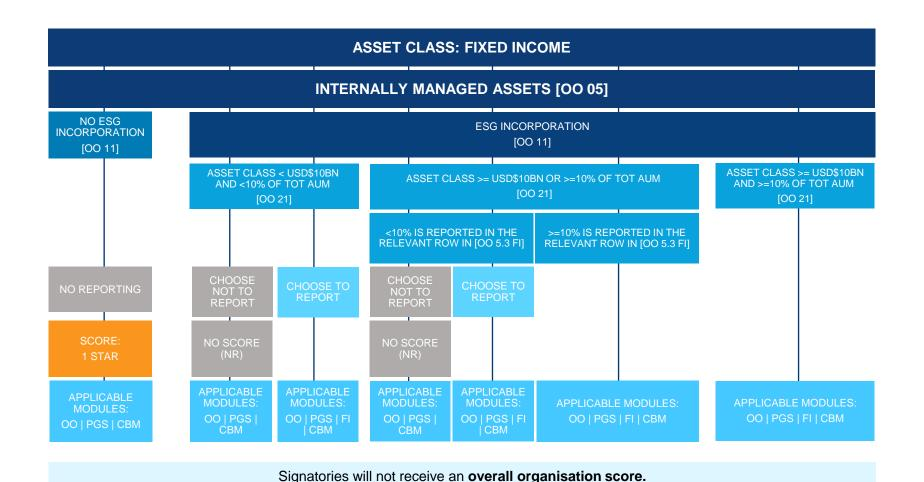


# What investment managers should report on





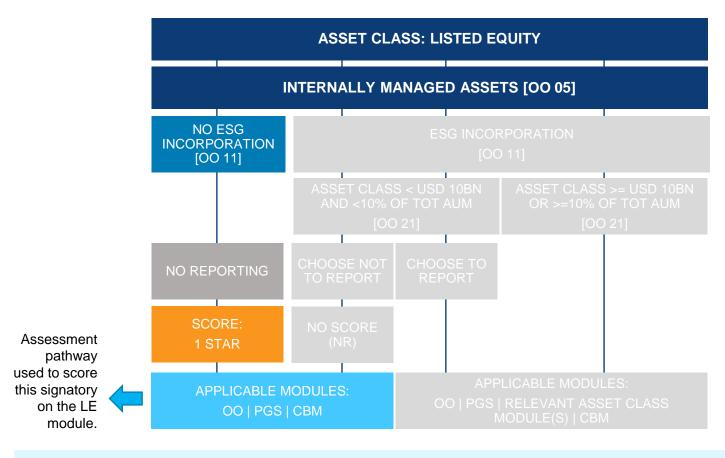
# What investment managers should report on (Fixed income)





# **Example: Reporting for Investment managers**

Example: a signatory holds < USD 10bn **AND** <10% of total AUM [OO 5] but does not incorporate ESG [OO 11] in one asset class (e.g. Listed Equity).





# **Scoring thresholds**

The number of stars signatories are allocated per module depends on the percentage score they achieve.

- The 2024 scoring thresholds will be published ahead of the 2024 Outputs launch.
- We aim to ensure minimum variation in the scoring thresholds from year to year for consistency.
- See the <u>Reporting & Assessment</u> <u>archive</u> for more information on previous years' scoring thresholds



N/A – not applicable

N/R - not reported

Allocated per module/asset class/sub-strategy. There is **no overall organisation score.** 



#### Resources

More information and Reporting and Assessment resources are available at www.unpri.org/reporting

 Find out more about PRI assessment on our webpage, How investors are assessed on their reporting, including guidance on how to publish your future Assessment scores.



 See the <u>Reporting Framework modules explanatory notes</u> for further details on the indicator-level assessment criteria.

# **Appendix**



### Indicator-level assessment criteria

The indicator-level assessment criteria is explained under each indicator in the Reporting Framework modules.

Assessment	
Assessment criteria	Indicates the basis for assessment or 'Not assessed'.
'Other' scored as	Indicates whether, and how, selecting 'Other' as an answer option is scored.
Multiplier	All indicators have 100 points available to be scored.  A multiplier is then applied, weighted according to the indicator's importance relative to other indicators.

# Indicator-level assessment: Example

Some indicators apply to different sub-strategies. Signatories can score from 0 to 100 points for the indicator, regardless of the number of applicable sub-strategies. Each sub-strategy will receive a separate score.

Indicator ID	Dependent on:	00 21		Sub-section		PRI Principle	Type of indicator	
FI 3	Gateway to:	N/A	ESG incorporation in research		earch	1	CORE	
For the majority of your fixed income investments, does your organisation incorporate material ESG factors when assessing their credit quality?								
				Internally ma	naged fixed inc	ome asset types		
			All asset types	(1) SSA	(2) Corporate	e (3) Securitised	(4) Private debt	
(A) We incorporate material environmental and social factors								
(B) We incorporate material governance-related factors								
(C) We do not inco our fixed income in		SG factors for the majority of	0	0	0	0	0	
Assessment								
Assessment criteria  100 points for this indicator.  100 points for both A and B. 66 points for A. 33 points for B. 0 points for C.			Further details: Selecting 'C' will	Further details:  Selecting 'C' will result in 0/100 points for this indicator.				
		The number of asset types applicable will not affect the points available for this in as each asset type will receive a separate score.			vailable for this indicator,			
Multiplier	Multiplier will be confirmed ahead of the 2023 reporting cycle starting in mid-May.							
Allow multiple selection Allow single selection								



# Indicator-level assessment: Example of scoring style

For learning curve indicators, more advanced practices are worth more points.

Indicator II	Dependent on:	00 9	Sub-section	PRI Principle	Type of indicator	
PGS 30	Gateway to:	N/A	Stewardship: (Proxy) voting	2	CORE	
How is votir	How is voting addressed in your securities lending programme?					
, ,						
		[Mandatory free text: n		an our socurities for ve	ang	
O (C) Other Specify: [Mandatory free text: medium]						
O (D) We do not recall our securities for voting purposes						
O (E) Not applicable; we do not have a securities lending programme						

Assessment	Assessment				
	100 points for this indicator.	Further details:			
Assessment criteria	100 points for A. 75 points for B. 25 points for C. 0 points for D.	Selecting 'D' will result in 0/100 points for this indicator.  Selecting 'E' means the indicator is scored as N/A.  Signatories will not be penalised for this indicator.			
'Other' scored as	Selecting Other (C) will be scored 25 points.				
Multiplier	Multiplier will be confirmed ahead of the 2023 reporting cycle starting in mid-May.				



# Indicator-level assessment: Example of scoring style

For more is better indicators, the more answer options selected, the more points scored.

Indicator ID	Dependent on:	N/A	Sub-section  External reporting and disclosures	PRI Principle	Type of indicator	
	Gateway to:	N/A	. 5			
What elements are	What elements are included in your regular reporting to clients and/or beneficiaries for the majority of your AUM?					
☐ (A) Any change	□ (A) Any changes in policies related to responsible investment					
( , ,		or oversight related to responsible	e investment			
, ,	p-related commitn					
, , ,		p-related commitments				
. ,	ated commitments					
. , .		ated commitments				
. ,	its-related commi					
. , .	(H) Progress towards human rights—related commitments					
□ (I) Commitments to other systematic sustainability issues □ (J) Progress towards commitments on other systematic sustainability issues						
. , ,		•		A L IN 4		
O (K) We do not i	nclude any of thes	se elements in our regular report	ing to clients and/or beneficiaries for the majority of o	ur AUM		

Assessment	Assessment				
Assessment criteria	100 points for this indicator.  100 points for 6 or more selections from A–J.  66 points for 4–5 selections from A–J.  33 selections for 1–3 selections from A–J.  0 points for K.	Further details:  Selecting 'K' will result in 0/100 points for this indicator.			
Multiplier	Multiplier will be confirmed ahead of the 2023 reporting cycle starting in mid-May.				



# Indicator-level assessment: Example with coverage

For indicators with coverage, the available 100 points are divided equally between answer options and coverage selected.

Indicator ID	Dependent on:	00 21		Sub-section	PRI Principle	Type of indicator	
	Gateway to:	RE 3.1		Materiality analysis	1	CORE	
During the reporting year, how did you conduct ESG materiality analysis for your potential real estate investments?							
If signatories did not analyse any potential real estate investments in the reporting year, they should refer to the last reporting year in which they analysed potential real estate investments.							
				[Dropdown list]			
O (A) We assessed ESG materiality for each property, as each case is unique				<ul><li>(1) for all of our potential real estate investments</li><li>(2) for a majority of our potential real estate investments</li><li>(3) for a minority of our potential real estate investments</li></ul>			
O (B) We performed a mix of property level and property type orcategory level ESG materiality analysis				[As above]			
O (C) We assessed ESG materiality at the property type or category level only				[As above]			
O (D) We did not conduct ESG materiality analysis for our potential real estate investments							
Assessment							
	100 points for this indicator divided between lettered (50 points) and coverage (50 points) answer options. The final score will be based on the highest-scoring pair of lettered and coverage answer options only.						
Assessment criteria	50 points for A.  33 points for B.  16 points for C.  0 points for D.		AND	50 points for the coverage: 50 points for all (1). 25 points for a majority (2). 12 points for a minority (3).	Further details:  Selecting 'D' will result in 0/100 points for this indicator and the following indicator: RE 3.1		
Multiplier	Multiplier will be confirmed ahead of the 2023 reporting cycle starting in mid-May.						

